

1W 2.5V Red Power LED 50Im

MPN: OSR5XME1C1E

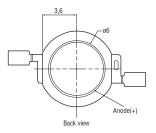
1.5

Outline dimensions:

6.05

Ξ

Cathode(-) 1.15 2.0 Anode(+)



Order code: 55-1867

Features:

- Highest luminous flux
- Super energy efficiency
- Long lifetime operation
- Superior ESD resistance
- Superior UV resistance

Applications

- Read lights (car, bus, aircraft)
- Portable (flashlight, bicycle)
- Bollards/security/garden
- Traffic signalling/beacons
- Indoor/outdoor commercial lights

Absolute maximum rating (Ta=25°C)

Item	Symbol	Value	Unit				
DC forward current	I _F	400	mA				
Pulse forward current*	I _{FP}	500	mA				
Reverse voltage	V _R	5	V				
Power dissipation	P _D	1200	mW				
Operating temperature	T _{opr}	-30 to +85	°C				
Storage temperature	T _{stg}	-40 to +100	°C				
Lead soldering temperature	T _{sol}	260°C/5 sec	_				
*Pulse width max. 10ms. Duty ratio max. 1/10							

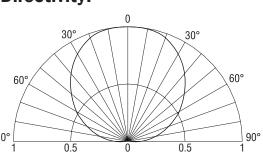
Electrical – Optical characteristics (Ta=25°C)

				-		-	
Item	Symbol	Condition	Min.	Тур.	Max.	Unit	
DC Forward voltage	V _F	$I_F = 350 \text{mA}$	2.0	2.5	3.0	V	
DC Reverse current	I _R	$V_R = 5V$	_	-	10	μA	
Domi. wavelength	λ_D	$I_F = 350 \text{mA}$	620	625	630	nm	
Luminous flux	Φ_V	$I_{F} = 350 \text{mA}$	40	50	-	lm	
50% Power angle	2θ _{1/2}	$I_{F} = 350 mA$	_	120	-	deg	
Note: Don't drive at rated current more than 5s without heat sink for Xeon 1 emitter series.							

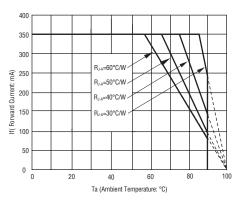
Directivity:

3.5


.05



Forward operating current (DC):



www.rapidonline.com



2

Tolerance: ±0.30mm

Unit[.] mm

Page 1 of 2



4.8mm Straw Fluorescent Green Colour LED

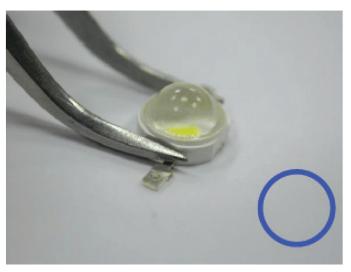
Order code: 55-2872

Handling of silicone lens LEDs

Notes for handling of silicone lens LEDs

- Do not use a force of over 3kgf impact or pressure on the silicone lens, otherwise it will cause a catastrophic failure
- The LEDs should only be picked up by making contact with the sides of the LED body
- Avoid touching the silicone lens especially with sharp tools such as tweezers
- Store the LEDs away from dusty areas or seal the product against dust
- When populating boards in SMT product, there are basically no restrictions regarding the form of the pick and place nozzle, expect that mechanical pressure on the silicon lens must be prevented
- Do not mould over the silicone lens with another resin . . . epoxy, urethane, etc.





www.rapidonline.com