Product Specification X1/2AA600 I #133064

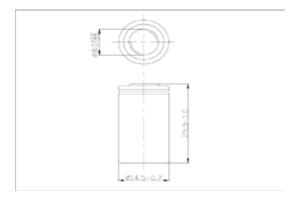
X1/2AA600

Specifications of single cell

Nominal voltage			1.2 V	
Capacity			0.2 C Discharge	1.0 C Discharge
	١	/linimum	300 min	57 min
		Typical	315 min	60 min
	Diameter		mm	
Dimensions			14.5 ^{-0.7}	
		Height	25.5-1.0	
Maight (approximately)			gram	
vveignt (ap	Weight (approximately)		11.5	
Internal Impedance			50 mΩ (max)	
at 1000 Hz			After Charge	
Charge	Standard		60 mA (0.1 C) × 15 h	
	Rapid		600 mA (1.0 C) × 1.1 h	
ىق)e	Standard	°C	
Ambient temperature	Charge		0°C to 40°C	
		Rapid	0°C to 40°C	
	Discharge		-20°C to 50°C	
	Storage		-20°C to 30°C	

Dimensions with tube

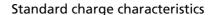
(unit mm)

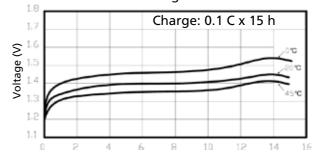


Note:

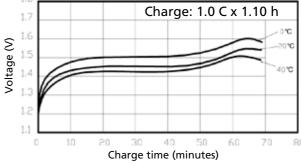
- Nominal capacity, rated at 0.2 C 20°C.
- 2. Average capacity, for reference only.
- 3. Weight and internal impedance are for reference.
- 4. Standard according as IEC of test cycle life.

Typical characteristics

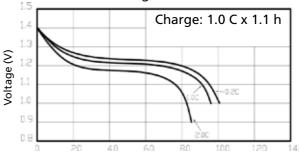




Rapid charge characteristics Charge: 1.0 C x 1.1

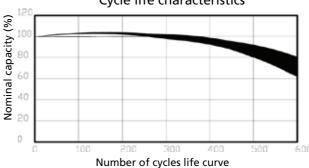


Discharge characteristics

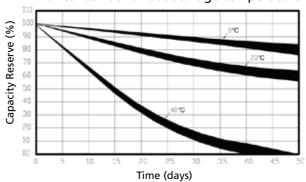


Discharge capacity (%)

Cycle life characteristics



Charge retention curves of Ni-MH cylindrical cell at various storage temperature



Product Specification X1/2AA600 I #133064

1. RATINGS

Description	Unit	Specification	Condition
Nominal Voltage	V	1.2	Unit pack
Typical Capacity	min	315	Standard Charge/Discharge
Nominal Capacity	mAh	600	Standard Charge/Discharge
Minimum Capacity	min	300	Standard Charge/Discharge
s.	mA	450 (0.1 C)	Ta = 0~40°C
Standard Charge	hour	15	(see note)
Fast Charge	mA	60 (0.1 C)	$-\Delta V = 5 \text{ mV/cell}$
	hour	15	Timer cutoff = 110 % input capacity Temp. cutoff = $40\sim45^{\circ}$ C dT/dt = 0.8° C/min (0.5 to 1.0 C); $0.8\sim1^{\circ}$ C/min (1 C)
Trickle Charge	mA	30 (0.05 C)~60 (0.1 C)	$Ta = 0~40^{\circ}C$ (see note 1)
Discharge Cut-off Voltage	V	1.0	Unit cell
Maximum Discharging Current	mA	1200 (2.0 C)	Ta = 0~50°C 0.9 V/cell cut off
Storage Temperature	°C	-20~+25 (within 1 year) -20~+30 (within 3 month) -20~+40 (within 1 month) -20~+50 (within 1 week)	*
Typical Weight	g	11.5 approx.	*

2. PERFORMANCE

Test	Unit	Specification	Condition	Remarks
Capacity	min	≥ 300	Standard Charge/Discharge	Up to 3 cycles are allowed.
Open circuit Voltage (OCV)	V	≥ 1.25	Within 1 h after standard charge	Unit pack
Internal Impedance (Ri)	mΩ	≤ 50	Upon fully charge at 1 kHz	*
High Rate Dis- charge (1.0 C)	min	≥ 57	Standard Charge/rest 30 min discharge at 1.0 C to 1.0 V	Up to 3 cycles are allowed.
High Rate Dis- charge (2.0 C)	min	N/A	Standard Charge/rest 30 min discharge at 2.0 C to 0.9 V	Up to 3 cycles are allowed.
Low Temperature Discharge	min	≥ 240	Standard Charge, Storage: 24 h at 0 ± 2°C 0.2 C discharge at 0 ± 2°C	1.0 V/cell Cut-off
Overcharge	N/A	No conspicuous deformation and/ or leakage	0.1 C charge for 48 h	*
Charge reserve	min	≥ 180 min	Standard charge Storage: 28 days, Standard discharge (0.2 C)	1.0 V/cell Cut-off
IEC Cycle Life Test	Cycle	≥ 500	IEC61951-2(2003)7.4.1.1	*
Humidity	N/A	No leakage	Standard charged, stand for 14 days at $33 \pm 3^{\circ}$ C and $80 \pm 5\%$ of relative humidity.	*

Product Specification X1/2AA600 I #133064

External Short Circuit	N/A	No fire and no explosion	After standard charge, short-circuit the cell at 20°C ± 5°C until the cell temperature returns to ambient temperature (cross section of the wire or connector should be more than 0.75 mm²).	*
Safety Device Operation	N/A	No explosion	Forced discharge at 0.2 C to a final voltage of 0 V, then the current be increased to 1 C and forced discharge continue for 60 min.	Leakage of electro- lyte and Deforma- tion are acceptable.
Free falling (drop)	N/A	ΔV < 0.02 V/cell ΔRi < 5 %/cell	Charge at 0.1 C for 16 h, and then leave for 24 h, check battery before/after drop. Height: 50 cm Thickness of wooden board: 30 mm Direction is not specified. Test for 3 times.	*

3. APPEND:

Table 5-Endurance in cycles

Cycle number	Charge	Stand in Charged condition	Discharge
1	0.1 C,A for 16 h	None	0.25 C ₊ A for 2 h 20 min ²)
2 to 48	0.25 C₊A for 3 h 10 min	None	0.25 CA for 2 h 20 min²)
49	0.25 CA for 3 h 10 min	None	0.25 CA to 1.0 V/cell
50	0.1 C _t À for 16 h	1 h to 4 h	0.2 C₅À to 1.0 V/cell

- It is permissible to allow sufficient open-circuit rest time after the completion of discharge at cycle 50, so as to start cycle 51 at an exact two-week internal. A similar procedure may be adopted at cycles 100, 150, 200, 250, 300, 350, 400 and 450.
- If cell discharge voltage drops below 1.0 V/cell, discharge may be discontinued.