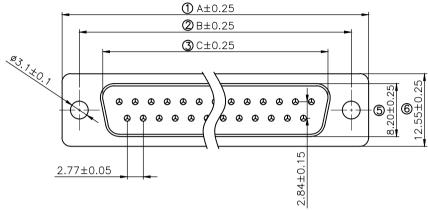
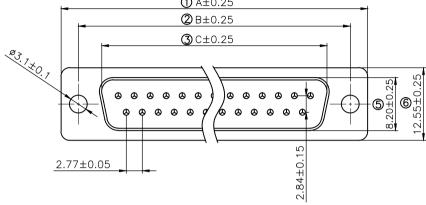
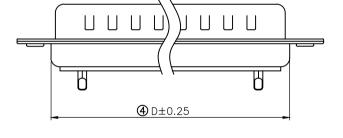


\* UNLESS OTHERWISE SPECIFIED TOLERANCES ON DECIMAL IS: ANGLE  $~\pm~1^{\circ}$  .X  $~\pm~0.15$ 

 $.XX \pm 0.05$ 







- © 0.80±0.25		
10.80		® 6.0±0.25
ļ	\j[/	ر ®0.9 10.9
-0.30		
3.10±0.30		

Remark:

1.SPECIFICATION:

2.MATERIAL:

Rated voltage:250V

Rates current:5AMP

Contact resistance:20MΩ MAX

Temperature range:-55 -105 °C

Terminal:brass ,tin-gold plated

Withstand voltage:500V Per mintute

Plastic:PBT+30% G.F (UL94V-0) BLACK

Insulation resistance:1000M $\Omega$  MIN.at 500V DC

Spcc shell:Spcc front shell is ni plated back shell is tin plated

DRAWN

MHDB SP

PN	PIN	Α	В	С	D
MHDB9SP	09	30.81	24.99	16.92	19.28
MHDB15SP	15	39.25	33.32	25.25	27.75
MHDB25SP	25	53.03	47.04	38.96	41.30
MHDB37SP	37	69.50	63.50	55.42	57.40

THIS SERIES FULLY CONFORMS TO THE EUROPEAN UNION DIRECTIVES 2002/95/EC AND 2002/96/EC FOR RoHS COMPLIANCY.



THESE DRAWINGS AND SPECIFICATIONS ARE THE

WILL OUT ON ELD.		DRAWING No				
	MH CONNECTORS LTD.	1:1	1 OF	1	2.0	
		SCALE	SHEET	OF	REV:	
	WRITTEN PERMISSION.	DAMIEN		01-15	5-14	
THE MANUFACTURE OR SALE OF APPARATUS WITHOUT		APPROVED	DATE			
	PROPERTY OF MH CONNECTORS LTD. AND SHALL NOT BE REPRODUCED. COPIED OR USED AS THE BASIS FOR	Johnny		07-16-12		
	THESE DRAWINGS AND SPECIFICATIONS ARE THE					

DATE