

1629215

https://www.phoenixcontact.com/pc/products/1629215

Please be informed that the data shown in this PDF document is generated from our online catalog. Please find the complete data in the user documentation. Our general terms of use for downloads are valid.



M23, Cable connector, series: M23 PRO, straight, shielded: yes, Screw locking mechanism, No. of pos.: 12, Direction of rotation: Standard, contact connection type: Socket, Crimp connection, cable diameter range: 4 mm ... 8.5 mm, coding: N, Item is lead-free in accordance with RoHS II without Exemption 6c (Pb < 0.1 %)

Your advantages

- · Solutions with cross-manufacturer compatibility for standard and fast locking systems
- · Reliable under the harshest conditions: cable connectors with vibration brake
- · Modern, consistent design for highly convenient operation
- Easy, cost-effective cable assembly: uniform shielding of M17 to M40

Commercial data

Item number	1629215
Packing unit	1 pc
Minimum order quantity	1 pc
Note	Made to order (non-returnable)
Product key	ABRABA
Catalog page	Page 76 (C-2-2019)
GTIN	4055626618487
Weight per piece (including packing)	117 g
Weight per piece (excluding packing)	97.75 g
Customs tariff number	85366990
Country of origin	DE



https://www.phoenixcontact.com/pc/products/1629215



Technical data

Notes

Order information:	Order 12 x 1 mm crimp contacts separately
fety note	
Safety note	WARNING: The connectors may not be plugged in or disconnected under load. Ignoring the warning or improper use may damage persons and/or property.
	 WARNING: Commission properly functioning products only. The products must be regularly inspected for damage. Decommission defective products immediately. Replace damaged products. Repairs are not possible.
	 WARNING: Only electrically qualified personnel may install and operate the product. They must observe the following safety notes. The qualified personnel must be familiar with the basics of electrical engineering. They must be able to recognize and prevent danger. The relevant symbol on the packaging indicates that only personnel familiar with electrical engineering are allowed to install and operate the product.
	 The products are suitable for applications in plant, controller, and electrical device engineering.
	 When operating the connectors in outdoor applications, they must be separately protected against environmental influences.
	 Assembled products may not be manipulated or improperly opened.
	 Only use mating connectors that are specified in the technical data of the standards listed (e.g. the ones listed in the product accessories online at phoenixcontact.com/products).
	 When using the product in direct connection with third-party manufacturers, the user is responsible.
	 For operating voltages > 50 V AC, conductive connector housings must be grounded
	 Ensure that the protective or functional ground has been properly connected.
	 VDE 0100/1.97 § 411.1.3.2 and DIN EN 60 204/11.98 § 14.1.3 are applicable when combining several circuits in a cable and/or connector
	Only use tools recommended by Phoenix Contact
	 The installation notes/Design In documents online on the download page at phoenixcontact.com/products must be observed for this product.
	 Operate the connector only when it is fully plugged in and interlocked.
	 Ensure that when laying the cable, the tensile load on the connectors does not exceed the upper limit specified in the standards.
	 Observe the minimum bending radius of the cable. Lay the cable without twisting it.
	 The connector warms up in normal operation. Depending on the ambient conditions, the surface of the connector can continue to warm up. In this case, the user is responsible for posting



1629215

https://www.phoenixcontact.com/pc/products/1629215

	warnings (e.g. DIN EN ISO 13732-1:2008-12).
duct properties	
Product type	Circular connector (cable-side)
Data management status	
Article revision	06
nnector	
Connection 1	
Head design	Socket
nsulating body	
Note	Order information: Order crimp contacts Ø 1 mm separately
Coding	N
Insulation body material	PA 6.6
Insertion/withdrawal cycles	100
Connection method	Crimp connection
Contact switching type	Socket
Application	Signal
Number of positions	12
Direction of rotation	Standard
Connection profile	12
Contact diameter Signal contacts	1 mm
Litz wire cross-section Signal contacts min.	0.08 mm²
Litz wire cross-section Signal contacts max.	1 mm²
Nominal current per signal contact	8 A
Note	for max. connection cross section
Rated voltage Signal contact	150 V
Rated surge voltage	2.5 kV
Overvoltage category	III
Degree of pollution	3
Installation height	2000 m
lousing	
Housing material	GD-Zn
Type of locking	Screw locking mechanism
Pg screw connection	none
Degree of protection (plugged in)	IP66 / IP68 (2m / 24h) / IP69K
Thread type	M23
seal	
External cable diameter	4 mm 8.5 mm
Seal material	FKM



1629215

https://www.phoenixcontact.com/pc/products/1629215

Environmental and real-life conditions

Ambient conditions

Ambient temperature (operation)	-40 °C 105 °C (see to derating)
Permanent temperature	125 °C (DIN EN 60512-9-2 / 1000 h)

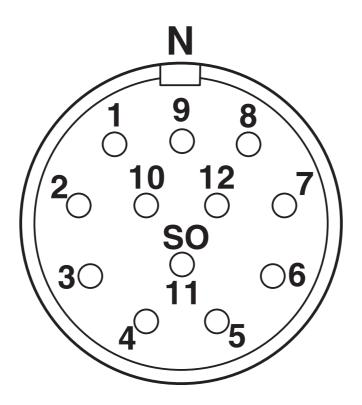


https://www.phoenixcontact.com/pc/products/1629215



Drawings

Schematic diagram



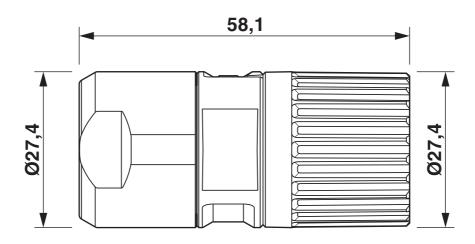
Connector pin assignment



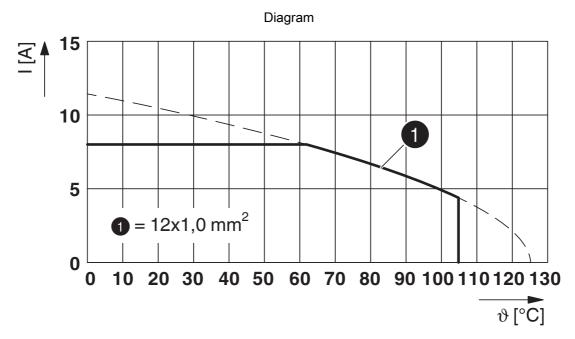
1629215

https://www.phoenixcontact.com/pc/products/1629215

Dimensional drawing



Dimensional drawing, housing



I = current strength, ϑ = ambient temperature, 12x 8 A



1629215

https://www.phoenixcontact.com/pc/products/1629215

Approvals

To download certificates, visit the product detail page: https://www.phoenixcontact.com/pc/products/1629215



cUL Recognized

Approval ID: E335019-20141210



UL RecognizedApproval ID: E335019-20141210

cULus Recognized



1629215

https://www.phoenixcontact.com/pc/products/1629215

Classifications

UNSPSC 21.0

ECLASS

ECLASS-11.0	27440102	
ECLASS-12.0	27440116	
ECLASS-13.0	27440116	
ETIM		
ETIM 9.0	EC002635	
UNSPSC		

39121400



1629215

https://www.phoenixcontact.com/pc/products/1629215

Environmental product compliance

EU RoHS

Le rierie	
Fulfills EU RoHS substance requirements	Yes, No exemptions
China RoHS	
Environment friendly use period (EFUP)	EFUP-E
	No hazardous substances above the limits
EU REACH SVHC	
REACH candidate substance (CAS No.)	No substance above 0.1 wt%

Phoenix Contact 2024 @ - all rights reserved https://www.phoenixcontact.com

PHOENIX CONTACT GmbH & Co. KG Flachsmarktstraße 8 D-32825 Blomberg +49 (0) 5235-3 00 info@phoenixcontact.com