SIEMENS

Product data sheet 3RT1036-1BB40



CONTACTOR, AC-3 22 KW/400 V, DC 24 V, 3-POLE, SIZE S2, SCREW CONNECTION

| General technical data: | | |
|---|----|------------|
| product brand name | | SIRIUS |
| Size of the contactor | | S2 |
| Protection class IP / on the front | | IP20 |
| Degree of pollution | | 3 |
| Installation altitude / at a height over sea level / maximum | m | 2,000 |
| Ambient temperature / during operating | °C | -25 +60 |
| Mechanical operating cycles as operating time | | |
| • of the contactor / typical | | 10,000,000 |
| of the contactor with added auxiliary switch block / typical | | 10,000,000 |
| of the contactor with added electronics-compatible auxiliary switch block / typical | | 5,000,000 |

| Main circuit: | | | |
|--|---|----|--|
| Number of NC contacts / for main contacts | | 0 | |
| Number of NO contacts / for main contacts | | 3 | |
| Operating current | | | |
| • at AC-1 / at 400 V | | | |
| • at 40 °C ambient temperature / rated value | Α | 60 | |
| • at AC-3 / at 400 V / rated value | Α | 50 | |
| • at AC-4 / at 400 V / rated value | Α | 41 | |

| • with 1 current path / at DC-1 | | |
|--|----|---|
| • at 24 V / rated value | Α | 55 |
| • at 110 V / rated value | Α | 4.5 |
| • with 2 current paths in series / at DC-1 | | |
| • at 24 V / rated value | Α | 55 |
| • at 110 V / rated value | Α | 25 |
| • with 3 current paths in series / at DC-1 | | |
| • at 24 V / rated value | Α | 55 |
| • at 110 V / rated value | Α | 55 |
| • with 1 current path / at DC-3 / at DC-5 | | |
| • at 24 V / rated value | Α | 35 |
| • at 110 V / rated value | Α | 2.5 |
| • with 2 current paths in series / at DC-3 / at DC-5 | | |
| • at 24 V / rated value | Α | 55 |
| • at 110 V / rated value | Α | 25 |
| • with 3 current paths in series / at DC-3 / at DC-5 | | |
| • at 24 V / rated value | Α | 55 |
| • at 110 V / rated value | Α | 55 |
| Service power | | |
| • at AC-2 / at 400 V / rated value | kW | 22 |
| • at AC-3 / at 400 V / rated value | kW | 22 |
| • at AC-4 / at 400 V / rated value | W | 22,000 |
| Control circuit: | | |
| Voltage type / of control feed voltage | | DC |
| Operating range factor control supply voltage rated value / of the magnet coil | | |
| • for DC | | 0.8 1.1 |
| Pull-in power / of the solenoid / for DC | W | 13.3 |
| Holding power / of the solenoid / for DC | W | 13.3 |
| Auxiliary circuit: | | |
| Contact reliability / of the auxiliary contacts | | 1 faulty switching per 100 million (17 V, 1 mA) |
| Number of NC contacts / for auxiliary contacts / instantaneous switching | | 0 |
| Number of NO contacts / for auxiliary contacts / instantaneous switching | | 0 |
| Short-circuit: | | |
| Design of the fuse link | | |
| • for short-circuit protection of the auxiliary switch / required | | fuse gL/gG: 10 A |
| for short-circuit protection of the main circuit | | |

| • with type of assignment 1 / required | fuse gL/gG: 160 A |
|--|-------------------|
| at type of coordination 2 / required | fuse gL/gG: 80 A |

| Installation/mounting/dimensions: | | |
|---|----|--|
| Mounting type | | screw and snap-on mounting onto 35 mm standard mounting rail according to DIN EN 50022 |
| series installation | | Yes |
| Width | mm | 55 |
| Height | mm | 112 |
| Depth | mm | 130 |
| Distance, to be maintained, to earthed part / sidewards | mm | 6 |

| Connection type: | |
|---|---|
| Design of the electrical connection | |
| for main current circuit | screw-type terminals |
| for auxiliary and control current circuit | screw-type terminals |
| Type of the connectable conductor cross-section | |
| • for main contacts | |
| • solid | 2x (0.75 16 mm²) |
| • stranded | 2x (0.75 25 mm²) |
| • finely stranded | |
| with conductor end processing | 2x (0.75 16 mm²) |
| without conductor final cutting | 2x (0.75 16 mm²) |
| • for AWG conductors / for main contacts | 2x (18 2) |
| for auxiliary contacts | |
| • solid | 2x (0.5 1.5 mm²), 2x (0.75 2.5 mm²), max. 2x (0.75 4 mm²) |
| • finely stranded | |
| with conductor end processing | 2x (0.5 1.5 mm²), 2x (0.75 2.5 mm²) |
| • for AWG conductors / for auxiliary contacts | 2x (20 16), 2x (18 14), 1x 12 |

Certificates/approvals:

General Product Approval

Functional Safety / Safety of Machinery Declaration of Conformity









Type Examination



Test Certificates

other

Special Test Certificate Type Test
Certificates/Test
Report

Shipping Approval







GL







other

Confirmation

other

Environmental Confirmations

Further information:

Information- and Downloadcenter (Catalogs, Brochures,...)

http://www.siemens.com/industrial-controls/catalogs

Industry Mall (Online ordering system)

http://www.siemens.com/industrial-controls/mall

Cax online generator:

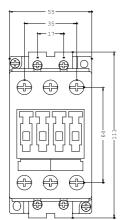
http://www.siemens.com/cax

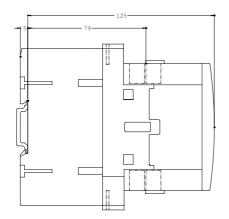
Service&Support (Manuals, Certificates, Characteristics, FAQs,...)

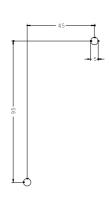
http://support.automation.siemens.com/WW/view/en/3RT1036-1BB40/all

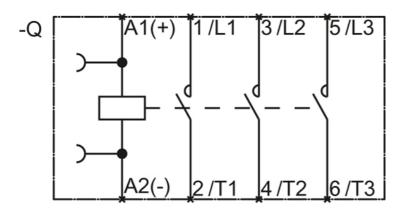
 $Image\ database\ (product\ images,\ 2D\ dimension\ drawings,\ 3D\ models,\ device\ circuit\ diagrams,\ ...)$

http://www.automation.siemens.com/bilddb/cax_en.aspx?mlfb=3RT1036-1BB40









last change: Jul 7, 2014