

DATA SHEET

3mm LEDs

Order code	Manufacturer code	Description
56-0505	L-7104SRD-D	L-7104SRD-D LED 3MM S/RED DIFF 200MCD RC

3mm LEDs	Page 1 of 4
The enclosed information is believed to be correct, Information may change ±without noticeqdue to	Revision A
product improvement. Users should ensure that the product is suitable for their use. E. & O. E.	20/02/2007

Sales: 01206 751166 Sales@rapidelec.co.uk Technical: 01206 835555 Tech@rapidelec.co.uk Fax: 01206 751188 www.rapidonline.com



T-1 (3mm) SOLID STATE LAMP

L-7104SRD-D

SUPER BRIGHT RED

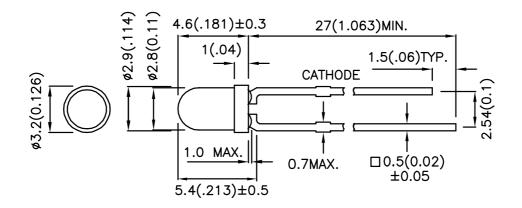
Features

- •LOW POWER CONSUMPTION.
- ●POPULAR T-1 DIAMETER PACKAGE.
- •GENERAL PURPOSE LEADS.
- •RELIABLE AND RUGGED.
- •LONG LIFE SOLID STATE RELIABILITY.
- •AVAILABLE ON TAPE AND REEL.
- ●RoHS COMPLIANT.

Description

The Super Bright Red source color devices are made with Gallium Aluminum Arsenide Red Light Emitting Diode.

Package Dimensions



- 1. All dimensions are in millimeters (inches).
- 2. Tolerance is $\pm 0.25(0.01")$ unless otherwise noted.
- 3. Lead spacing is measured where the leads emerge from the package.
- 4. Specifications are subject to change without notice.

SPEC NO: DSAC2572 **REV NO: V.3** DATE: MAR/15/2005 PAGE: 1 OF 3 **CHECKED: Allen Liu** DRAWN: Y.CHENG

APPROVED: J. Lu

Kingbright

Selection Guide

Part No.	Dice	Lens Type	lv (m @ 20	,	Viewing Angle
			Min.	Тур.	201/2
L-7104SRD-D	SUPER BRIGHT RED (GaAlAs)	RED DIFFUSED	110	150	40°

Note:

Electrical / Optical Characteristics at Ta=25°C

Symbol	Parameter	Device	Тур.	Max.	Units	Test Conditions
λpeak	Peak Wavelength	Super Bright Red	660		nm	IF=20mA
λD	Dominant Wavelength	Super Bright Red	640		nm	IF=20mA
Δλ1/2	Spectral Line Half-width	Super Bright Red	20		nm	IF=20mA
С	Capacitance	Super Bright Red	45		pF	VF=0V;f=1MHz
VF	Forward Voltage	Super Bright Red	1.85	2.5	V	IF=20mA
lr	Reverse Current	Super Bright Red		10	uA	VR = 5V

Absolute Maximum Ratings at TA=25°C

Parameter	Super Bright Red	Units
Power dissipation	100	mW
DC Forward Current	30	mA
Peak Forward Current [1]	155	mA
Reverse Voltage	5	V
Operating/Storage Temperature	-40°C To +85°C	
.ead Solder Temperature [2] 260°C For 3 Seconds		
ead Solder Temperature [3] 260°C For 5 Seconds		

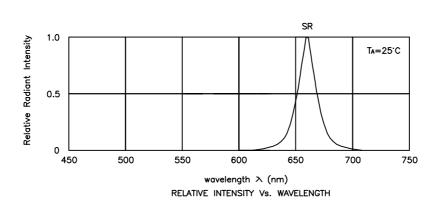
Notes

- 1. 1/10 Duty Cycle, 0.1ms Pulse Width.
- 2. 2mm below package base.
- 3. 5mm below package base.

SPEC NO: DSAC2572 REV NO: V.3 DATE: MAR/15/2005 PAGE: 2 OF 3
APPROVED: J. Lu CHECKED: Allen Liu DRAWN: Y.CHENG

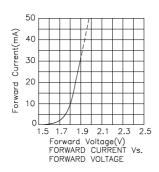
^{1.} θ 1/2 is the angle from optical centerline where the luminous intensity is 1/2 the optical centerline value.

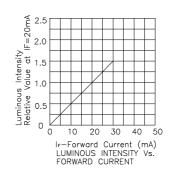
Kingbright

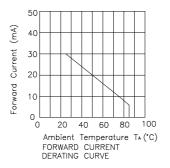


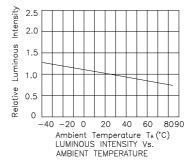
Super Bright Red

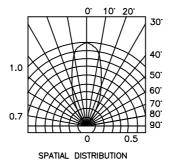
L-7104SRD-D











Remarks:

If special sorting is required (e.g. binning based on forward voltage, luminous intensity, or wavelength), the typical accuracy of the sorting process is as follows:

- 1. Wavelength: +/-1nm
- 2. Luminous Intensity: +/-15%
- 3. Forward Voltage: +/-0.1V

Note: Accuracy may depend on the sorting parameters.

SPEC NO: DSAC2572 REV NO: V.3 DATE: MAR/15/2005 PAGE: 3 OF 3
APPROVED: J. Lu CHECKED: Allen Liu DRAWN: Y.CHENG