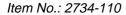


Female connector; with integrated push-buttons; 10-pole; Pin spacing 3.5 mm / 0.138 in; 100% protected against mismating; codable





Marking

RoHS ✓ Compliant

Business data	
Supplier	WAGO
Item no.	2734-110
GTIN / EAN	4045454696375
Content	1

Notes

Item description:Universal connection for all conductor typesEasy-to-use design does not require special toolsAbility to wire while matedSimple, push-in termination of solid and ferruled stranded conductorsIntegrated test ports for testing parallel to conductor entry100% protected against mismatingCoding option availableSafety information 1: The MULTI CONNECTION SYSTEM (MCS) is designed without breaking capacity for compliance with DIN EN 61984. When used as intended, MCS Connectors shall not be connected/disconnected when live or under load. The circuit design should ensure header pins, which can be touched, are not live when unmated.


Technical data

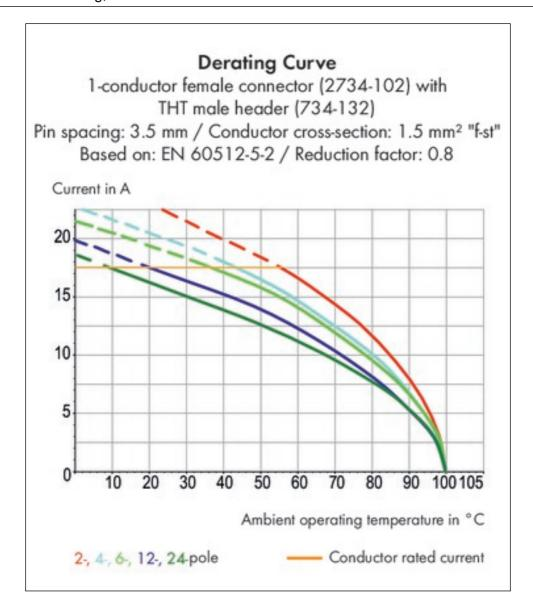
Miscellaneous

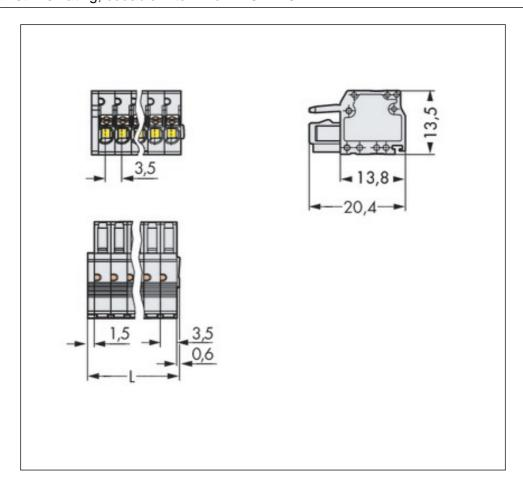
Technical data			
Other versions (or variants) can be requested	Other pole numbers		
Patings par	IEC/EN 60664-1		
Ratings per Rated voltage (III / 3) [V]	160 [V]		
Rated impulse voltage (III / 3) [kV]	2.5 [kV]		
Rated voltage (III/2) [V]	160 [V]		
Rated impulse voltage (III / 2) [kV]	2.5 [kV]		
Rated voltage (II / 2) [V]	320 [V]		
Rated impulse voltage (II / 2) [kV]	2.5 [kV]		
Rated current [A]	10 [A]		
Legend (ratings)	(III / 2) Overvoltage category III / Pollution degree 2		
Approvals per	UL 1059		
Rated voltage UL (Use Group B) [V]	300 [V]		
Rated current UL (Use Group B) [A]	10 [A]		
Rated voltage UL (Use Group D) [V]	300 [V]		
Rated current UL (Use Group D) [A]	10 [A]		
Rated voltage CSA (Use Group B) [V]	300 [V]		
Rated current CSA (Use Group B) [A]	10 [A]		
Rated voltage CSA (Use Group D) [V]	300 [V]		
Rated current CSA (Use Group D) [A]	10 [A]		
No. of poles	10		
Total number of connection points	10		
Total number of potentials	10		
Number of connection types	1		
Number of levels	1		
Connection technology	Push-in CAGE CLAMP®		
Actuation type	Operating lever		
Solid conductor	0.2 1.5 mm² / 24 16 AWG		
Fine-stranded conductor	0.2 1.5 mm² / 24 16 AWG		
Fine-stranded conductor with ferrule with plastic collar	0.25 0.75 mm ²		
Fine-stranded conductor with ferrule without plastic collar	0.25 1.5 mm ²		
Strip length	8 9 mm / 0.31 0.35 Inch		
Pin spacing	3.5 mm (0.138 in)		


Technical data	
Width	37.1 mm / 1.461 Inch
Height	13.5 mm / 0.531 Inch
Depth	20.4 mm / 0.803 Inch
Contact type (pluggable connector)	Female connector/socket
Connector connection type	for conductors
Mismating protection	ja
Color	light gray
Material group	ı
Insulating material	Polyamide 66 (PA 66)
Flammability class per UL94	VO
Clamping spring material	Chrome nickel spring steel (CrNi)
Contact material	Copper alloy
Contact plating	tin-plated
Fire load [MJ]	0.166 [MJ]
Weight [g]	8.638 [g]
Limit temperature range	-60 100 °C
Pin spacing from [in]	0.138 [in]
Pin spacing from [mm]	3.5 [mm]
Contact type	Female connector/socket; for conductors
Product Family	MCS MINI
Main product function	Female connector/socket
Product type	Pluggable PCB connectors

Images & drawings









Address

WAGO Kontakttechnik GmbH & Co. KG

Hansastr. 27 32423 Minden

Telefon: 0571/887-0 Fax: 0571/887-169 http://www.wago.com

© WAGO Kontakttechnik GmbH & Co. KG

Technische Änderungen und Irrtümer vorbehalten.