

# **Latching Subminiature PCB Switch**



#### **DESCRIPTION**

A 2-pole subminiature PCB mounting latching push switch.

#### **DISTINCTIVE FEATURES**

- PCB mounting
- Subminiature size
- Latching type
- Non-shorting contacts

#### **APPLICATIONS**

Suitable for various switching purposes in all home electronic equipment and industrial electronic equipment.











## **ELECTRICAL SPECIFICATION**

Maximum contact voltage	30V DC	
Maximum current	100 mA	
Contact resistance	40 mΩ max	
Insulation resistance	100 MΩ min (Test conditions 500V DC)	
Dielectric strength	AC500V for 1 minute	



### **GENERAL SPECIFICATION**

Туре	Latching Subminiature PCB mounting switch
Contact Configuration	DPDT
RoHS Compliant	Yes



# **MATERIALS**

		Quantity per switch (see drawing)
Spring Stopper	Steel	1
Spring	Stainless steel	1
Cover	PA66-101L (polyamide) grey	1
Lock pin	Stainless steel	1
Spring plate	Stainless steel	1
Base frame	PA66-70G33L (polyamide) grey	1
Actuator	PA66-101L (polyamide) white	1
Clip	Phosphor Bronze	2
Terminal board	PA66-70G33L (polyamide) grey	1
Terminal	Brass with silver plating	2





# **ENVIRONMENTAL/OPERATING SPECIFICATION**

Operational temperature	-40°C to + 85°C
Electrical life	10,000 cycles
Mechanical life	10,000 cycles
Operating force	250 gf +/- 150
Lock travel	2.0mm ± 0.3
Total travel	3.0mm ± 0.3
Contact timing	Non shorting type
Resistance of soldering heat	<ul> <li>Manual soldering: 300±5°C in 3 seconds</li> <li>Dip solderin: 260±5°C in 3 seconds</li> </ul>
Durability test (operating life without load test after 10,000 cycles)	<ul> <li>Contact resistance: 50mΩ max.</li> <li>Operating force: within the range ±30% of operating force specification</li> <li>Insulation resistance and Dielectric strength shall meet the requirements in the electrical specification</li> </ul>

Item	Test Conditions	Criteria
Robustness of terminal	Static load of 500 gf applied for one minute  Terminals may be bent, but locaterminal or damage to the boar permitted	
Robustness of actuator	Static load of 5Kgf applied in operating direction for one minute	Actuator broken or any visible damage to switch construction is not permitted
Solderability	(260 +/- 5°C in 3 seconds)	Solder coverage 75% min
Enviromental performance (cold)	It should meet requirements of the electric performance     Mechanical performance should remain normal	
Enviromental performance (dry heat)	$ 85^{\circ}\text{C +/- }2^{\circ}\text{C for 96 hours} $ • Contact resistance should be less than 50 m\$\Omega\$ • It should meet requirements of the insulation resistance and the dielectric strength • Mechanical performance should remain normal.	
Enviromental performance (damp heat)	40°C +/- 2°C 90% ~ 95%rh for 96 hours	<ul> <li>Contact resistance should be less than 50 mΩ</li> <li>insulation resistance should be higher than 10 mΩ</li> <li>Dielectric strength should not change</li> <li>Mechanical performance should remain normal</li> </ul>



# **TERMINALS**

Solder pins	Pitch 2.5mm
-------------	-------------

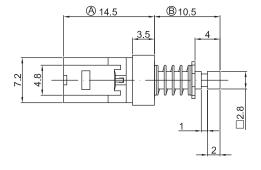


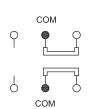


## **DIMENSIONS/DRAWINGS**

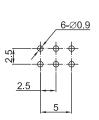
Units	mm - unless stated otherwise
Dimensions (mm)	25 x 8 x 9.1
Weight (grams)	1.1



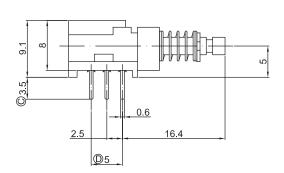




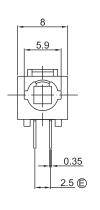
SCHEMATIC



P.C.B. LAYOUT



(5)



10

ł	1		6
	2		7
	3	듈듈	8
	<b>(</b> 4 <b>)</b>		(9)

No.	Part	Material
1	Spring Stopper	Steel
2	Spring	Stainless Steel
3	Cover	PA66-101L
4	Lock Pin	Stainless Steel
5	Spring Plate	Stainless Steel
6	Base Frame	PA66-70G33L
7	Actuator	PA66-101L
8	Clip	Phospor Bronze
9	Terminal Board	PA66-70G33L
10	Terminal	Brass



# **OPTIONS** (MOQ may apply)

78-0385 Switch options 2P2T, 4P2T, 6P2T, lock and momentary versions are available	
--	--

Accessories and Associated Parts		
Part Part number Description		
Knobs 78-0386 Black knob Suitable for use with R-TECH 78-0385 2 Pole Latching Subminiature PCB Switch		



#### **PART NUMBER TABLE**

Part Number	UNSPSC	EAN	Country Of Origin
78-0385	39122216	5053556003150	China



Important Notice: This data sheet and its contents (the "Information") belong to Rapid Electronics Limited or are licensed to it. No licence is granted for the use of it other than for information purposes in connection with the products to which it relates. No licence of any intellectual property rights is granted. The Information is subject to change without notice and replaces all data sheets previously supplied. The Information supplied is believed to be accurate but Rapid Electronics Limited assumes no responsibility for its accuracy or completeness, any error in or omission from it or for any use made of it. Users of this data sheet should check for themselves the Information and the suitability of the products for their purpose and not make any assumptions based on information included or omitted. Liability for loss or damage resulting from any reliance on the Information or use of it (including liability resulting from negligence or where Rapid Electronics Limited were aware of the possibility of such loss or damage arising) is excluded. This will not operate to limit or restrict Rapid Electronics Limited's liability for death or personal injury resulting from its negligence.

Datasheet 78-0385\_v1.0 (02/22)